Pulsars as Resonant Weber Gravitational Wave Detectors

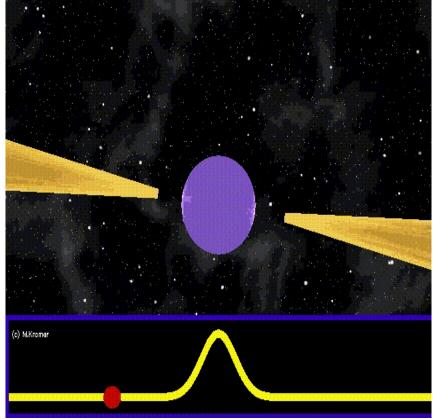
Ajit M. Srivastava Institute of Physics Bhubaneswar, India

Pulsars

Pulsars are rapidly rotating neutron stars.

- Many have been detected with radio telescopes, e.g., Crab Pulsar. Wide range of rotation frequencies: ~1 Hz - 1 kHz.
- Extremely accurate observations of pulse timings






During each rotation, as the beam points towards Earth, a pulse is detected


Picture: MCCaan

First Detection of Gravitational Waves was via pulsars

In the 1970s: Russell Hulse and Joseph Taylor observed that the binary pulsar system, which consists of two super-massive stars in close proximity, radiates energy such that it's period decreases 75 milliseconds every year.

This proved the existence of Gravity Waves.

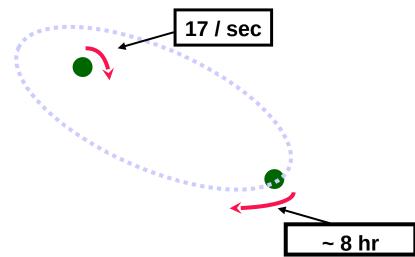




binary pulsar

<u>Neutron Binary System – Hulse & Taylor</u> (Nobel Prize, 1993)

PSR 1913 + 16 --Timing of pulsars Emission of gravitational waves leads to decrease of energy of the system $E = -G \frac{m_1 m_2}{2a}$ a is the semi-mazor axis. Decrease E means decreasing a

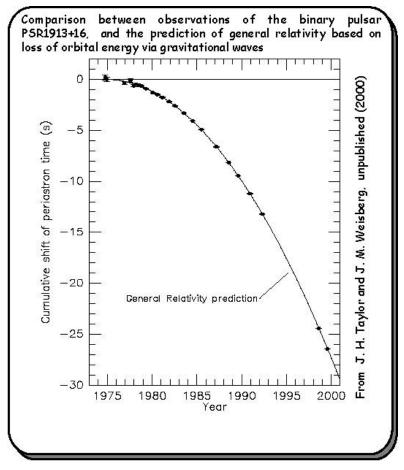


Neutron Binary System

- separated by 10⁶ miles
- m₁ = 1.4m_□; m₂ = 1.36m_□
 e = 0.617

Prediction from general relativity

- spiral in by 3 mm/orbit
- rate of change orbital period



Raab: The Search for Gravitational Waves

Pulsar Timing Array (PTA) :

Another method of detecting Gravitational waves with pulsars: for extremely low frequencies < 10⁻⁶ Hz

For the best Millisecond pulsars (MSPs), the 10-year timing stability is comparable to that of the world's best atomic clocks

A PTA is an array of pulsars, widely distributed on the sky, that are timed with high precision at frequent intervals over a long data span

With observations of many pulsars, phenomena which affect all pulsar periods in a correlated way can be separated from phenomena Which affect different pulsars differently

For example, a stochastic gravitational wave background can be separated from errors in the time standard because of their different dependence on pulsar sky position.



Clock Errors:

All pulsars have the same Time of Arrival (TOA) variations: Monopole signature

Solar-System ephemeris errors:

Dipole signature

Gravitational waves:

Quadrupole signature

These effects can be separated if one has sufficient number Of widely distributed pulsars.

No detection by this method so far

We will discuss new possibilities with Pulsars:

- 1. Pulsar observations: extremely accurate measurements of pulse timings: **Highly sensitive to structure of neutron star**
- Density fluctuations during phase transitions in the pulsar core: imprints on pulsar rotation dynamics: changes in moment of inertia (MI) and quadrupole moment: *PLB* 747, 120 (2015) (Bagchi, Das, Layek, AMS)

Observational implications: Pulsar timing, Gravitational waves

3. Next: Use extreme sensitivity of pulsar to external GWs **Pulsars as remotely stationed Weber GW detectors** Arpan Das, Shreyansh S. Dave, Oindrila Ganguly, AMS, PLB 791, 167 (2019).

A New type of detector: Sensitive to different binary mass ranges:

4. Re-visiting gravitational wave events via pulsars Minati Biswal, Shreyansh S. Dave, AMS, arXiv:1909.0447

5. **Outlook: importance of extra-galactic pulsar observations**

Neutron stars:

Neutron stars typically form in supernova explosions. Mass of the order of 1 -2 solar mass; Radius about 10 km *C*entral density *as high as 5* to 10 times the nuclear equilibrium density of 0.16/fm³. About 10¹⁴grams/cm³ Initial temperature ~ 10 - 30 MeV (10^{11} K) Rapidly cools to T below 0.1 MeV (10⁹ K) within minutes

by neutrino emission. Subsequent slow cooling.

A neutron star is the densest forms of matter in the observable universe.

Pulsars are rapidly rotating neutron stars

Pulsars are incredibly accurate Example: period of the fir**st as series** red "millisecond pulsar" is:

P = 0.00155780644887275 sec

It is slowing down at a rate of 1.051054×10^{-19} sec/sec

Pulsar: J0437-4715

P = 0.005757451936712637 sec

Error of 1.7 x 10⁻¹⁷ sec.

Our work: use this incredible precision for detecting changes occurring in the configuration of a neutron star.

Example: Signals of phase transitions from Neutron stars (Partha Bagchi, Arpan Das, Biswanath Layek, AMS, PLB, 747, 120 (2015))

Use extreme accuracy of pulsar timings to probe various phase transitions occurring inside the pulsar core, for example: Transitions to exotic phase of QCD, or nucleonic superfluidity

We used association of Phase transitions with density fluctuations:

Density fluctuations inevitably arise during phase transitions:

First order transition:

random bubble nucleations lead to density fluctuations, with typical distance scales of inter-bubble separation

Second order transition, or smooth cross-over:

Density fluctuations with size scale of correlation domains, scale invariant density fluctuations in critical regime

In any transition/cross-over: large scale density fluctuations inevitably arise if topological defects are produced Any density fluctuations in the neutron star will have Observational effects:

If density fluctuations arise in the core of a pulsar, it will affect its moment of inertia (MI) and quadrupole moment Q:

Can be detected by precision measurements of pulse shape/timing

Changes in MI and Q are completely generic

They happen for all types of density fluctuations produced in phase transitions.

Further: these changes in MI and Q can have both signs, + and -

Implications of phase transition in the pulsar core:

Rapid changes in Pulsar timings and Gravitational waves

Implications of these density fluctuation induced changes:

Change in diagonal components of MI:

This will result in rapid changes in rotation of pulsar.

As density fluctuations dissipate away, leading to a uniform new phase in the core, some part of change in MI will Be restored, But not fully.

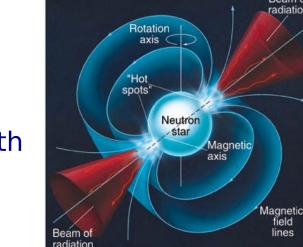
This is exactly the pattern of glitches and anti-glitches where often only few percent of the change in rotation is recovered.

Also, as we find changes of both + and – sign, glitches and anti-glitches are both naturally accommodated in this picture.

(no such uniform explanation present in the literature for both).

Transient changes in the off-diagonal components of MI and Q

- These are distinctive predictions of our model.
- Changes in Off-diagonal components will lead to wobbling of star (on top of any present initially).
- This will lead to modulation of pulse intensity as the direction of radiation emission wobbles.
- Thus, our model predicts that in association with rapid changes in pulsar timings, there should be modulation in pulse intensities.
- This is distinctive prediction of our model.



Vortex de-pinning model cannot lead to off-diagonal components of MI (all vortices point along the rotation axis).

Fractional change of various components of MI and Q caused by Density fluctuations due to string and /or domain wall network.

The results are obtained by varying the core size Rc, while keeping The correlation length $\xi = 10$ fm fixed

	QCD Strings			QCD Walls			Superfluid Strings		
$\frac{R_c}{\xi}$	$\frac{\delta I_{xx}}{I}$	$\frac{\delta I_{xy}}{I}$	$\frac{Q_{xx}}{I}$	$\frac{\delta I_{xx}}{I}$	$\frac{\delta I_{xy}}{I}$	$\frac{Q_{xx}}{I}$	$\frac{\delta I_{xx}}{I}$	$\frac{\delta I_{xy}}{I}$	$\frac{\delta Q_{xx}}{I}$
5	5E-10	-3E-10	-1E-10	2E-8	-1E-8	-8E-10	2E-6	-1E-6	-4E-7
50	5E-12	-2E-12	2E-12	1E-10	-8E-11	-1E-11	2E-8	-7E-9	7E-9
200	1E-13	2E-14	-7E-14	5E-12	-4E-12	-6E-12	5E-10	6E-11	-2E-10
400	-3E-15	-5E-14	-9E-14	3E-12	-2E-12	3E-14	-1E-11	-2E-10	-3E-10

As Rc is increased, fractional changes in various moment components Seem to stabilize, with values ranging from 10^{-14} to 10^{-10} .

Interestingly: Superfluid leads to much larger changes even with small energy density changes of order 0.1 MeV/fm³. This is due To larger region (~few Km) undergoing superfluid transition

Rapid changes in quadrupole moment Q will lead to gravitational waves.

Note: small value of Q/I arising from density fluctuations (about 10⁻¹⁰) is more than compensated by the very short time scale of microseconds.

Gravitational wave power ~ $(\dot{Q})^2$

Fastest time scale for conventional mechanism of gravitational wave emission is milliseconds (from rotation), with Q/I of order 1/1000.

Here Q/I is about 10⁻¹⁰, but time scale is at most microseconds. In fact, for topological defect induced density fluctuations, the time scale can be much shorter as defect network coarsens very fast.

Thus density fluctuations arising during phase transitions in compact astrophysical objects, like neutron stars, may provide a new source of gravitational radiation. Power in the gravitational wave:

$$\frac{dE}{dt} = -\frac{32G}{5c^5} \Delta Q^2 \omega^6 \approx -(10^{33} J/s) (\frac{\Delta Q/I_0}{10^{-6}})^2 (\frac{10^{-3} \text{ sec.}}{\Delta t})^6$$

 I_0 is the MI of the pulsar, $\Delta Q / I_0$ is the change in quadrupole Moment occurring in time interva Δt

 $\Delta Q / I_0 \approx 10^{-14}$ - 10^{-10} in our model, about 4-8 orders of magnitude smaller than the usual value for deformed neutron star.

However, Δt here is at least 3 orders of magnitude shorter that the conventional case of fastest pulsar (millisecond pulsar). This more than compensates for the smallness of quadrupole moment.

Strain amplitude from a pulsar r distance away:

$$h = -\frac{4\pi^2 G \Delta Q f^2}{c^4 r} \approx 10^{-24} (\frac{\Delta Q / I_0}{10^{-6}}) (\frac{10^{-3} \text{ sec.}}{\Delta t})^2 (\frac{1 k p c}{r})$$

These values of strain and power are well within the reach of LIGO.

However, LIGO is tuned for optimum frequency in kilo Hz regime.

It has possibilities of upgrades for Mega Hz frequency (if motivated by physics considerations, no other known astrophysical sources require Mega Hz frequency).

Important to have these upgrades.

This can open up new possibilities for very short time dynamics happening inside neutron star cores.

It is the accuracy of pulsar observations which allows for precision measurement of very tiny density fluctuations.

Pulsars as Weber gravitational wave detectors:

Arpan das, Shreyansh Dave, Oindrila Ganguly, AMS, PLB, 791, 167 (2019)

So far we discussed internal changes in the pulsar affecting its pulse timing etc. Now we discuss changes due to external influence. A gravitational wave passing through a pulsar will cause (very) tiny deformations in the pulsar shape, affecting its rotation.

This will affect the extremely accurately measured spin rate of the pulsar.

It will also affect the pulse profile due to development of the Off-diagonal components of moment of inertia tensor (Here Due to external GW wave, depending on GW source direction w.r.t pulsar spin).

Effect most pronounced at resonance. May be detectable by accurate observations of the pulsar signal.

Resonance likely with Pulsar EOS and Tidal Deformability constrained by recent BNS merger event

The pulsar, thus, acts as a

Remotely stationed Weber detector

of gravitational waves whose signal can be monitored on earth.








Pulsars as Weber gravitational wave detectors:

In our earlier work, we discussed internal dynamics of pulsar (e.g. phase transition) leading to its deformations.

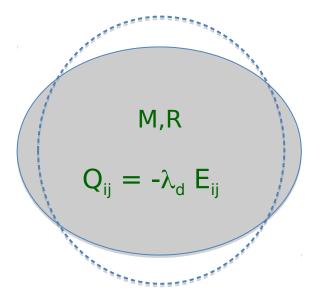
Now consider a pulsar under influence of external gravitational waves (GW) , coming, say, from a merger event far away.

For simplicity, take a spherical pulsar to begin with



Gravitational wave

Under the influence of external gravitational wave, the pulsar will undergo quadrupolar deformations



Deformation of neutron star in the Tidal field E_{ij} of gravitational wave is given by

$$Q_{ij} = -\lambda_{d} E_{ij}$$

is the tidal deformability :

$$\lambda_d = \frac{2}{3}k_2 \frac{R^5}{G}$$

 k_2 is the second Love number with its value for a neutron star lying in the range $k_2 \sim 0.05 - 0.15$ (constrained by recent BNS merger observations)

 λ_{d}

 $E_{ij} = R_{i0j0}$ ($R_{\mu\nu\lambda\rho}$ being the Riemann curvature tensor) can be written in terms of GW strain amplitude for a specific polarization in transverse traceless (TT) gauge

$$R_{\mu 0\nu 0} = \frac{1}{2} \partial_0 \partial_0 h_{\mu \nu}^{TT}$$

$$n_{\mu\nu}^{TT} = C_{\mu\nu} e^{ik_{\sigma}x^{\sigma}}$$

$$C_{\mu\nu} = \begin{pmatrix} 0 & 0 & 0 & 0 \\ 0 & h_{+} & h_{\times} & 0 \\ 0 & h_{\times} & -h_{+} & 0 \\ 0 & 0 & 0 & 0 \end{pmatrix}$$

The suffixes '+' and 'x' denote two different Polarizations of GW Denoting h_+ by h, the amplitude of resulting E_{ij} is given by

$$E_{xx} = -E_{yy} = \frac{2\pi^2 hc^2}{\lambda^2}$$

 λ $\,$ is the GW wavelength $\,$

Resulting change in the quadrupole moment tensor of the neutron star is given by

$$Q_{ij} = -\lambda_{d} E_{ij}$$

For simplicity, we take the initial NS configuration to be spherically symmetric, and the deformation to be ellipsoidal, with the dimension in the direction of GW propagation remaining unchanged.

Using the above value of Q_{ij} we can calculate changes in the moment of inertia tensor I_{ij} of the NS

Resulting change in the moment of inertia of neutron star is

$$\frac{\Delta I_{xx}}{I} = -\frac{\Delta I_{yy}}{I} \approx \frac{k_2}{3} \frac{R^3 c^2}{GM\lambda^2} 20h$$

We take sample values with $M = M_0$ and R = 10 km

Highest sensitivity will be reached for smallest values of λ (above equations valid for static case, this requires λ to be much larger than NS radius, range of frequencies we consider are below kHz)

As a typical astrophysical source of GW, we take binary neutron Star (BNS) merger, such as the one detected by LIGO/Virgo

The highest value of GW frequency being about 1 kHz.

Then, we get (with $k_2 = 0.1$ as a sample value)

$$\frac{\Delta I_{xx}}{I} \approx 10^{-2} h$$

LIGO-Virgo detected BNS merger event: Peak signal strength $h \sim 10^{-19}$

Source distance from earth \sim about 130 million light years.

The Detector neutron star (pulsar) could be very close to it, Suppose it was at 100 light year distance from the BNS merger

(Note: Most neutron stars/pulsars are in globular clusters With very dense cores, so very likely case).

Then the GW strength at the pulsar will be $h \sim 10^{-13}$

Resulting fractional change in moment of inertia (for the Relevant component), hence change in spin rate, will be $\frac{\Delta v}{v} = \frac{\Delta I}{I} \approx 10^{-15}$

If detector pulsar was 10000 light years away from BNS merger: This number will be $\sim 10^{-17}$ Such fractional changes in the spin rate of pulsars should be Detectable by precision measurements of the pulses

For millisecond pulsars, accuracy of pulse timings have been measured to an accuracy better than 10⁻¹⁵ - 10⁻¹⁷ seconds.

Note: Such remarkable accuracy for pulse timings typically requires folding over large number of pulses, for a short GW pulse is it possible?

Important: Neutron star acting as a Weber detector at resonance will exhibit **Ringing** effect.

(This is how Weber detector achieves very high accuracy).

Thus, even for a GW pulse its effects will be present in the pulsar signal for a much larger duration, hence folding should be Possible.

Possibility of Resonant Enhancement:

Above estimates for pulsar spin rate changes did not account for resonance, which can dramatically increase the effects of GW.

For example: Resonant tidal deformations from orbiting binaries Can lead to rupture of NS crust. It has been argued that viscous Effects may not be very dominant for the relevant time scales.

More precisely, one needs to know the quality factor Q for NS interior

For specific modes, the resonant frequencies of NS can be in the Range of 100 Hz to 1 kHz, which is precisely the range relevant for a typical BNS merger GW source, also for stellar mass black holes.

(Importantly: There is a wide range of resonant frequencies for neutron stars. This will be important for Primordial Black holes which can come in a very wide range of masses, discuss later...)

Thus: the possibility remains that resonance effects may lead to Significant enhancement of the effect of GW on NS spin rate change Resonant Enhancement:.....

However, resonance enhancement generally requires sustained Signal, which is unlikely for the case of a burst of GW

Again, we recall: for Weber detector, use of material of very high Quality factor (with Q factor of order 10⁶) was important.

This is not only for resonant enhancement effect,

Also, even for a short GW pulse, there is **strong Ringing effect for a Weber detector operating at resonance** which helps in enhancing signal to noise ratio.

Due to this ringing effect, the detector continues to vibrate in The resonance mode for significant time even after the passing Of the GW pulse through the detector (due to energy absorbed From the pulse in the resonant mode).

For example: for a GW pulse lasting a few ms, the resonant bar Can continue to ring for time of order 10 minutes with same Frequency, thereby allowing separation between noise and signal

Resonant enhancement for NS:

Thus, if the pulsar continues to ring for significant time after the GW pulse has passed through it, then the radio pulses will Continue to retain this "definite frequency signal" hidden within.

Note: We need to know the Q factor for NS interior This is a new challenge for QCD calculations, apart from the well known problem of determining the equation of state

Folding of many pulses may be able to separate this Ringing signal.

Both these effects: resonant enhancement, and the Ringing Effect, may significantly improve the accuracy of detection of the effect of GW on pulsar signals. Then these pulsars Can become additional detectors of GW located in space.

If some GW source is close to the pulsar being observed, the GW signal may be very strong on the pulsar, hence strongly affecting its pulses which can be observed on earth.

However, most pulsars, especially millisecond pulsars, are Within our galaxy, so very small chances, may be 1 in 3000 years. **Pulsars: A family of remotely stationed Weber detectors:** What we have argued is that the pulsars spread out in space may act as GW detectors.

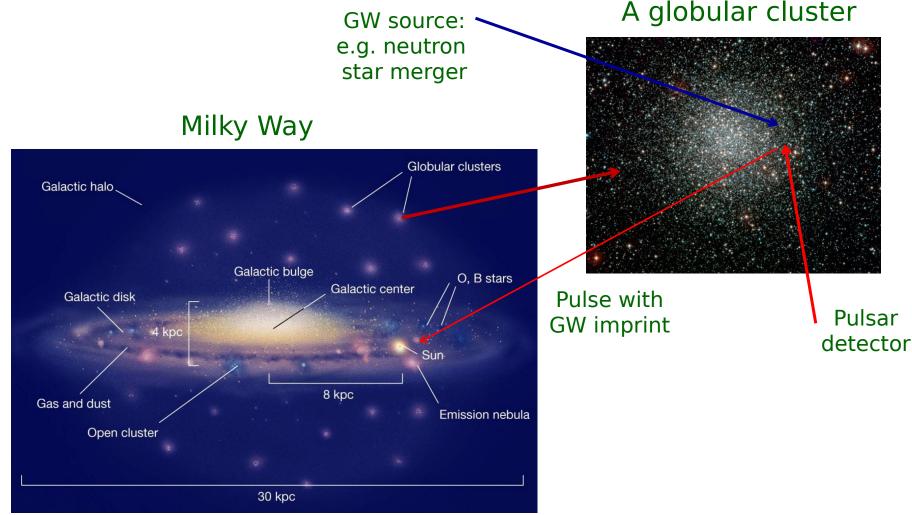
They detect GW, then communicate this detection to earth based "Pulsar Observatories" by their pulses carrying the imprints of GW (arising from tiny deformations in NS configuration from GW).

These imprints have extremely high degree of fidelity (so: signal transmission from pulsar detector to earth has high quality)

What is needed is to have very accurate measurements of pulsar Timings of far away pulsars.

Reaching out for extra galactic pulsars will be very important. Possibility of some GW source close to the pulsar, while being Very far away from us, will show the real strength of this technique.

Important: Even if GW event is directly detected at earth, these Pulsars can provide additional detections, helping in accurate Triangulation of source location. Crucial for Black Hole mergers. Pulsars in the neighbourhood of GW sources can provide us a family of remote detectors all of which can be monitored on earth



Caution: This proposal is completely different from the well known proposal of the Pulsar Timing Array for the detection of ultra-low frequency gravitational waves. **Binary neutron stars may provide GW source-detector system**

Neutron stars can emit gravitational waves:

Conventional mechanisms: structural deformations etc.

We discussed: phase transitions occurring in the core

The companion pulsar will be affected by this GW (rather strongly, being very close to the GW source neutron star).

Its pulses will get affected, the pulsar acting as Weber detector

These GW imprints on the pulses can be observed

Important to continuously monitor pulses of pulsars in binaries for such imprints. May be, re-analyze signals attributed to Glitches/anti-glitches. Difference from glitches: for GW signal Original spin is fully restored at the end of the GW pulse.

Primordial Black hole mergers

Primordial black holes can come in very wide range of masses, From very low masses to super massive ones.

Pulsar detector can have wide range of resonant modes.

Very low frequency modes ~ 1 Hz to very high frequency modes \sim Tens of kHz

This allows for a much larger range of BH mergers to be detectable with pulsar detectors, e.g. $M_{BH} \sim 0.1 M_{Sun}$

Roughly: Peak frequency of GW ~ few kHz (M_{Sun}/M_{BH})

This is when we require resonance effects to enhance sensitivity

Light PBH mergers could be more frequent, hence could occur close to the pulsar detector

In that case even without any resonance effect, pulsar detector might be able to detect it.

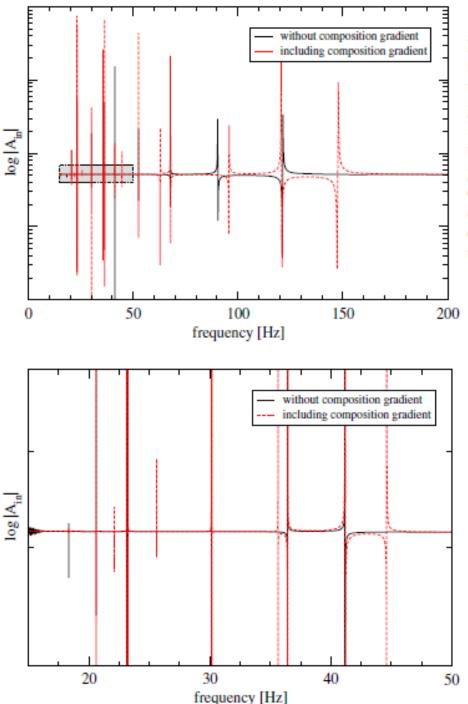


FIG. 3 (color online). The low-frequency spectrum of our neutron star at zero temperature and without a solid crust. The upper panel shows the spectrum up to 200 Hz whereas the lower panel shows a magnification of the grey shaded area. The solid line shows the spectrum of the pure perfect fluid star, while the dashed line includes composition gradients. All spikes in the perfect fluid spectrum are interface modes as there is no composition gradient present; for each of these modes, there is also a mode present in the spectrum of the stratified star (with the exception of the mode at 90.4 Hz; see text). The "new" modes in the stratified spectrum are composition g-modes.

Krüger et. al PRD,92, 063009 (2015)

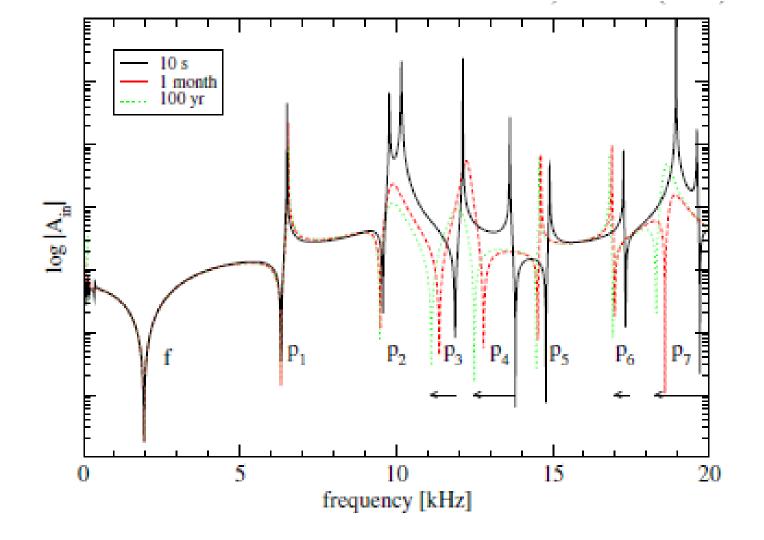


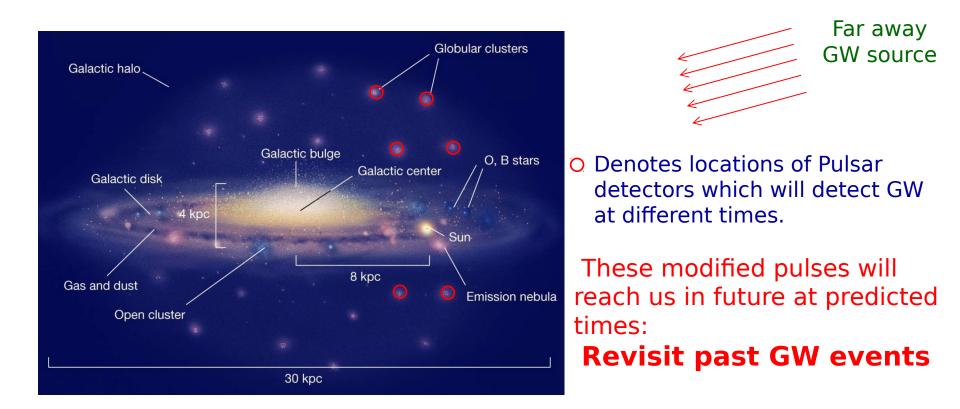
FIG. 7 (color online). The stellar spectrum up to 20 kHz for three different temperature profiles. Clearly visible are the *f*-mode and first 7 *p*-modes. Where the frequency of a *p*-mode varies visibly over time, an arrow indicates this change.

Krüger et. al PRD,92, 063009 (2015)

Now consider: cases when gravitational waves have already reached earth in past, either detected, or missed:

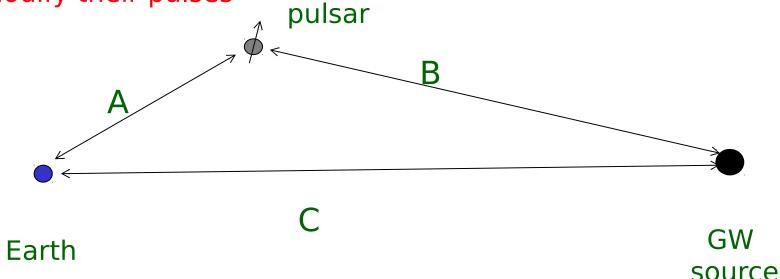
For past GW events, Pulsar mediated signals will reach us in future at precisely determined times: Opportunity to revisit those events in future, possibly several times.

Minati Biswal, Shreyansh S. Dave, AMS, arXiv:1909.0447



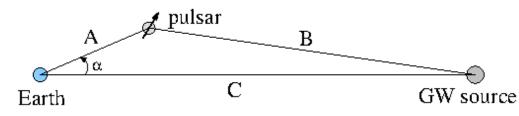
Consider the case of those GW events which have already been detected on earth, or the GW signal has passed earth in past, without detection.

Those GW waves will also reach pulsars, say in our galaxy, and Will modify their pulses



The modified pulse of the pulsar will carry the imprints of the original GW signal, which will reach us much later (total path Being A + B)

This will reach us much after the arrival of the original GW signal Which was along the path C.



Time t_o counted from the time of direct arrival of GW signal from source to earth is:

 $t_0 = r_A + (r_A^2 + r_C^2 - 2 r_A r_C \cos \alpha)^{1/2} - r_C$

For distances in light years, t_0 is in years $\alpha = \cos^{-1} (\sin \theta_P \sin \theta_S + \cos \theta_P \cos \theta_S \cos(\phi_P - \phi_S))$

 $\theta_{P,S}$ and $\phi_{P,S}$ are the Declination and Right Ascension angles for the Pulsar and the GW source respectively.

Note: if pulsar distance from earth is large, then angle α must be small so that signal arrival date is not too far in future.

Also, for small α , the pulsar-earth distance becomes irrelevant (to first order in α , GW with source much further away than pulsar) **Important: As pulsar distances can have significant errors These errors become suppressed for t**₀ when α is small Knowing the GW source, and the date of detection of GW on earth, One can determine for each specific pulsars, when its GW-Perturbed signals will reach us on earth.

Remarkable possibility of re-visiting the past GW events

If it works, it will be important: Ability to look at events which occurred in far past

It will allow **repeated** source of information about the GW source with same signal coming again and again from different pulsars

As well as properties of NS and its interiors (specific to the Pulsar whose signal is being observed)

It will allow multiple detectors, located at astrophysical distance Scales, which can be used for accurate localization of GW source.

This will be of crucial importance for events like BH mergers where No other signals are emitted except GW.

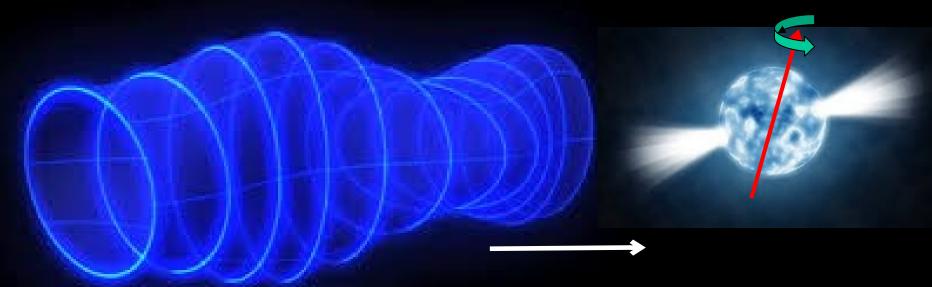
Localization not very accurate with only GW detectors on earth

An important feature of pulsar detectors:

Depending on source direction w.r.t pulsar spin, Pulse Profile will be modified. In principle, single pulsar observation will have detailed information about source direction

May also enable detection of any circularly polarized Components in the incoming gravitational wave. (e.g. from fluid circulation in core collapsed supernova)

Not easy with conventional detectors



Gravitational wave

We analyzed specific GW events detected by LIGO/Virgo and have identified specific pulsars whose perturbed signals will reach us, say, within next 50 years: Example:

		Earliest	
GW source	Pulsar	signal arrival tin	ne mean time
		mm/dd/year	max time
GW170814	J0437-4715	8/7/2035	2039-2043
(BH-BH)	L	(all errors no	t known here)

Closest and brightest pulsar known, T \sim 5 ms, distance \sim 500 ly X-ray, in binary with white dwarf, Pictor constellation (South)

Past Supernova events as GW sources:

Estimated GW strain from a type-II supernova (even for a type 1A Supernova) can reach as high as 10⁻²⁰ at a distance of 10 kpc.

We have analyzed recorded supernova events, GWs from these will leave imprints on the pulsars will perturbed signal arrival dates. Example: (all errors known in this case)

SN1604 J1813-1246 10/9/1971 2047-2052

Table I: GW signal arrival dates for cases when all errors are known

Source	Pulsar	Min. date	Mean	Max.	Strain
		mm/dd/year	year	year	amplitude
					h ($\times 10^{-20}$)
Crab	J1856-3754	5/28/1994	2183	2184	4.9
SN1604	J1813-1246	10/ 9/1971	2047	2052	2.8
SN1885	B2310+42	8/26/2022	2044	2044	0.01
GW170809	J0108-1431	9/26/2024	-	2330	-

The GW sources and the relevant pulsars are listed along with the earliest date expected for the perturbed pulsar signal to reach earth (Min. date), The Mean year) and the Maximum year,

The mean year value here corresponds to the specific values of coordinates listed for the GW event and the relevant pulsar. Minimum and maximum dates are calculated using various errors for these quantities (if available). Earliest signal arrival date given in days (while the error estimates are in tens of years), only reflects the exactly known date of the source.

For already detected GW events with extra-galactic sources (e.g. GW170809) value of h (at pulsar) will be similar as measured on earth, hence not listed.

For GW170809 mean year is not given as source location in sky composed of several possible patches

Table II: GW signal arrival dates when all errors are not known

Source	Pulsar	Min. date	Mean	Max.	Strain
bource	1 GIOGI	mm/dd/year	year	year	amplitude
		min/dd/year	year	year	h ($\times 10^{-20}$)
GW170814	J0437-4715	8/ 7/2035	2039	2043	n (×10)
GW170814 GW170817		5/21/2035	2039	2043	-
GW170817 GW170818		12/1/2048	2048	2052	-
1		/ /			-
GW150914	B0538-75	11/22/2022	2016	2083	-
	J0834-60	5/26/2023	2042	2108	-
	J0711-6830	6/26/2023	2023	2077	-
	J0749-68	10/10/2026	2026	2090	-
	J0736-6304	4/23/2031	2031	2081	-
SN185	J1858-2216	6/10/2016	2032	2050	4.1
	J0900-3144	9/ 5/2033	2049	2066	4.0
SN1006	J0621-55	1/ 1/1987	1991	2002	4.7
	J0934-4154	3/19/1989	1997	2006	5.1
	B1133+16	9/3/1990	1995	1999	4.7
	B1118-79	4/29/1994	2011	2029	5.9
	J1729-2117	3/18/1999	2022	2048	6.5
	J0633+1746	4/10/2032	2032	2033	4.3
Crab	J2322-2650	8/ 5/1996	2005	2017	5.1
	J0919-42	8/31/2039	2095	2125	5.4
SN1604	J1756-2225	1/19/1968	1988	2010	7.0
SIN1004	J1755-2534	10/3/1968	1983	1998	5.5
	J1725-2852	6/8/1970	1983	1997	5.1
	J1758-1931	8/28/1970	1986	2004	6.0
	J1744-3130	(1979-1993, 3.)	4). J17	37 - 310	2(1994-2011, 3.8).
	J1000-5149	(2004-2005, 1.	.6). JJ	1750-2	8 (2006-2051, 4.6).
	B1740-31 (2007-2023, 3.5). J175	9-3107	(2008-2021, 3.2).
		B0538-75 (2009, 1.6). B1612-29 (2010-2015, 2.2).			
	J1622-0315 (2011-2014, 2.0). J1826-2415 (2015-2026, 2.9).				
	J1741-3016 (2016-2038, 4.2). J1734-3058 (2019-2040, 4.0).				
	J1759-1956 (2020-2060, 6.2). $J1738+04$ (2022-2035, 1.9).				
	J1654-23 (2024-2079, 4.6). $J1736-3511$ (2025-2035, 1.9).				
	B1726-00 (2027-2031, 2.1). B1734-35 (2031-2040, 2.7).				
	J1800-0125 (2033-2037, 2.1). $J1832+0029$ (2034-2037, 1.9).				
	J1910-0125 (2035-2037, 2.1). $J1852+0029$ (2034-2037, 1.9). J1911-1114 (2035-2038, 1.9). $J1851-0053$ (2045-2048, 1.9).				
	J1609-1930 (2054-2060, 2.2). $J1717+03$ (2060-2077, 2.0).				
	J1758-2630 (2061-2098, 5.3). B1732-02 (2062-2068, 2.3).				
	J1754-3510 (2061-2098, 5.3). $B1732-02$ (2062-2068, 2.3). $J1754-3510$ (2063-2074, 2.7). $B1620-09$ (2064-2069, 2.2).				
	B1804-12 (2064-2078, 3.1).				

earliest known supernova

Crab pulsar (from SN1054)

Table II: Cont.

Source	Pulsar	Min. date	Mean	Max.	Strain
		mm/dd/year	year	year	amplitude
					$h(\times 10^{-20})$
SN1987A	J0540-7125	6/24/1988	1988	1988	0.2
	B0538-75	1/21/1990		1990	0.19
	J0711-6830			1991	
	J0749-68	12/25/1994	1994	1994	0.19
	J0839-66				
	J0736-6304 (1996, 0.19). J0511-6508 (1996, 0.2).				
	J0834-60 (2007, 0.19). J0457-6337 (2018, 0.2).				
	J0709-5923 (2023, 0.2). J0621-55 (2024-2025, 0.2).				
	B0559-57 (2024, 0.2). B0923-58 (2024, 0.19).				
	J0437-4715 (2029, 0.19). B0403-76 (2034, 0.2).				
	J0656-5449 (2041, 0.2). J1017-7156 (2050, 0.2).				
	B1055-52 (2052, 0.19). B1014-53 (2055, 0.19).				
	J1107-5907 (2055, 0.19). J0849-6322 (2060, 0.2).				
	J1000-5149 (2062, 0.19). B0901-63 (2064, 0.2).				
SN1885		3/13/1969			
0141000		2/18/1992			
		10/13/2000			
		8/12/2001			
	J0139+3336 (2021, 0.013). B0052+51 (2035, 0.013).				
	J0103+54 (2057-2062, 0.013). B2334+61 (2064, 0.013).				
	J2307+2225 (2065, 0.013).				

How far back in past we can go?

just from the size of the Milky Way, we note that the oldest GW signals one can detect at present using galactic pulsars are those which passed by earth about 200,000

Concluding remarks

Pulsar measurements extremely accurate, can detect tiny changes in pulsar structure, either due to internal dynamics, or due to GWs

Pulsars very far away can act as remotely stationed Weber detectors of gravitational waves.

Important to accurately measure signals of pulsars in other galaxies. Reaching out for extra galactic pulsars will be very important.

Possibility of some GW source close to the pulsar, e.g. its binary companion, while being very far away from us, will show the real strength of this technique.

Note: for very distant pulsars, timing errors large due to inter-galactic medium changes. This is important for long time stability of signal. But for a GW pulse, it may not be important.

Importantly: Pulsars have a wide frequency range for resonant modes Could be sensitive to mergers of light primordial black holes Important to emphasize, various estimates we have made are crude, it is not very clear if the effects are observable with Present level of accuracy of pulsar measurements.

However, for past GW events recorded on earth:

The prediction of Dates on which **"perturbed-signals"** from pulsars will reach earth is **beyond question** (apart from error estimates in timing).

It is just trigonometry

It is then worth the effort that we focus on **improving accuracy of predicted dates** and attempt to make best possible measurements of pulses at those times.

After all, we do not know Neutron stars interiors so well

They just might surprise us pleasantly.

Not doing anything on those dates just does not seem right

If you are still not convinced that pulsars make excellent Weber GW detectors, then the following quotation might help

4. Resonant-mass detectors

4.5. Antenna materials :

An ideal resonant bar would consist of a piece of nuclear matter, with high density and a velocity of sound comparable to the velocity of light! Since this is not available except in neutron stars, we must find a form of molecular matter which, to maximize coupling to gravitational waves, combines high velocity of sound v_s , and high density ρ . To reduce the

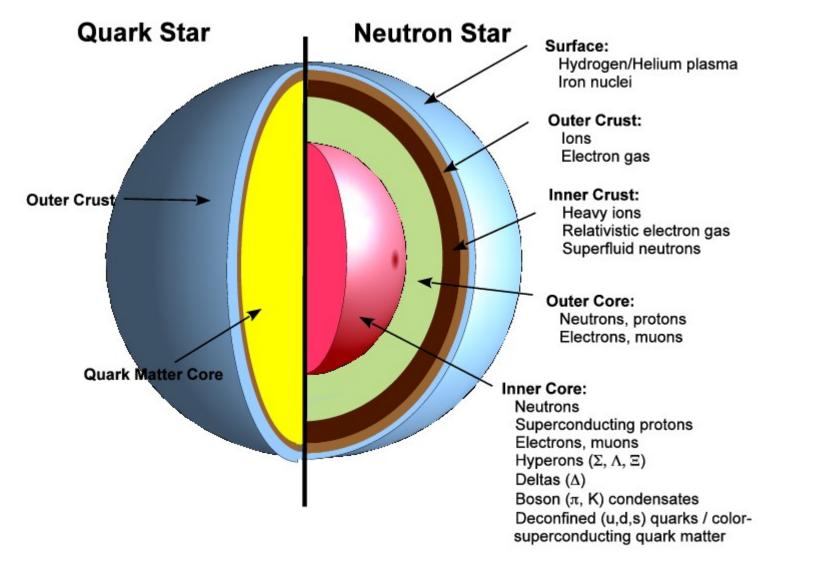
thermal noise we require a low acoustic loss Q^{-1} .

L. Ju, D. G. Blair. and C. Zhao, "Detection of gravitational waves", Rep. Prog. Phys. 63 (2000) 1317–1427

THANK YOU

BACKUP SLIDES

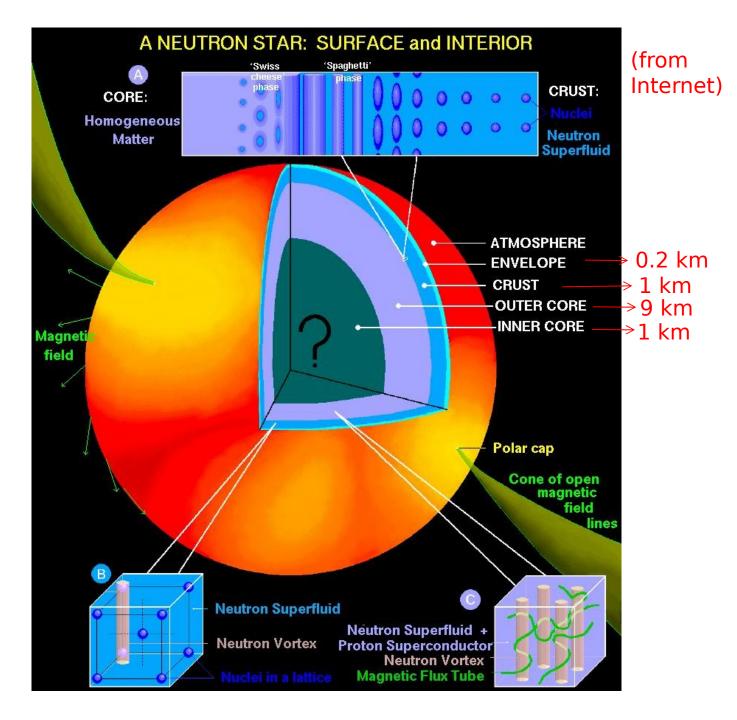
Possibilities for the core structure of a neutron/quark star Radius about 10 km, mass 1 - 2 solar masses (from internet)



Inner Core: Size ~ 1 Km QCD phases: QGP, CFL, etc.

Outer Core: Size ~ 9 Km Superfluid Phases of Nucleons

Superfluid Vortices play Important role in glitches



(Conventional) Superfluid interior of neutron star:

Nucleons inside neutron star form a highly degenerate system. (Temperature of few MeV << chemical potential \sim 1 GeV)

Yukava one pion exchange potential for N-N interaction is attractive: Cooper problem: Any attractive interaction destabilizes Fermi surface

Formation of Cooper pairs of neutrons at the Fermi surface. leading to superfluid state (superconducting state for protons).

Inner Crust region: Superfluid ${}^{1}S_{o}$ phase appears in the inner crust region: Extending from $\rho \sim 4 \times 10^{11}$ g/cm³ to 2×10^{14} g/cm³

Condensation energy/N $\,\sim$ 0.3 MeV, much smaller than other relevant energy scales.

For the ${}^{3}P_{2}$ channel, the interaction becomes strongly attractive only at higher energy, this occurs in the core of the neutron star.

Superfluid phase of neutron star:

Observational evidence:

Pulsars are rapidly Rotating neutron stars,

detected by their periodic pulses (electromagnetic waves), Beamed emission from the magnetic poles of the neutron star.

Superfluid phase in the interior allows for vortex lattice to form.

Vortices are pinned at the interface with crust.

Superfluid vortices play fundamental role in determining rotational properties of neutrons star, hence pulsar timings.

Phenomenon of glitches explained by vortex depinning from crust.

Sudden transfer of angular moment from superfluid to outer crust Leads to glitches in pulsar timing. **Pulsars are rotating neutron stars** Observations: Extremely precise measurements of Pulsar timings (recall: first detection of gravitational waves)

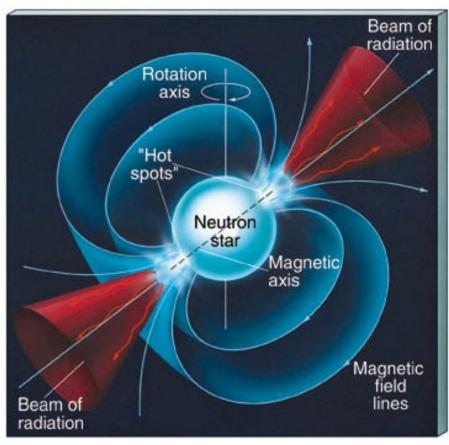
Glitches : Sudden increase in rotational frequency, Slow relaxation, over several months

Present understanding in terms of crustquakes, or transfer of angular momentum due to de-pinning of clusters of superfluid vortices

Relatively recent observations:

Anti-glitches : sudden slowing down of rotation

De-pinning of vortices cannot account for these anti-glitches



 $\frac{\delta v}{2} \sim 10^{-10}$ - 10^{-9}

 $\boldsymbol{\nu}$

Neutron star resonant modes: Krüger et. al PRD,92, 063009 (2015) Different restoring forces result in distinct classes of modes in the NS oscillation spectrum.

f-mode: Due to the presence of neutron star surface i-modes : Due to interfaces between different layers

Acoustic p-modes: restoring force from pressure

Gravity g-modes: From buoyancy due to internal stratification Composition g-modes: from composition gradients which are present also at zero temperature Thermal g-modes: dominated by thermal effects

In the slow reaction limit (e.g. when relevant weak-interaction processes to restore β -equilibrium is much longer than the typical oscillation period), then buoyancy arises for small fluid element deviations from equilibrium. This leads to Composition g-mode.

In the fast reaction limit, β -equilibrium is maintained at all times and the star is called barotropic. Perturbed fluid elements are $\eta_{\Theta}t$ affected by buoyancy and these g-modes are absent.

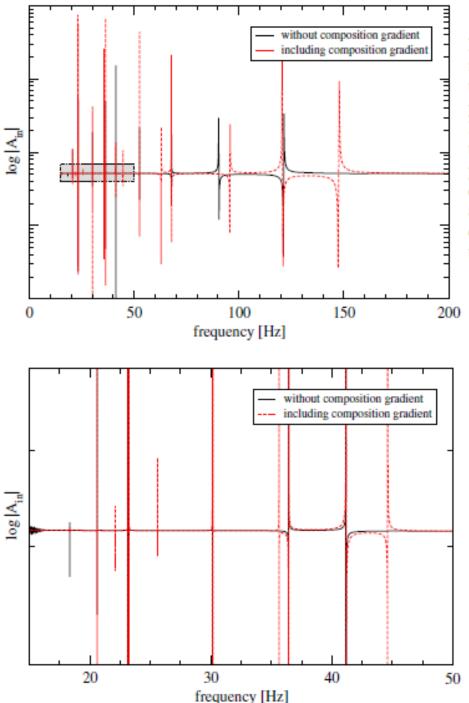
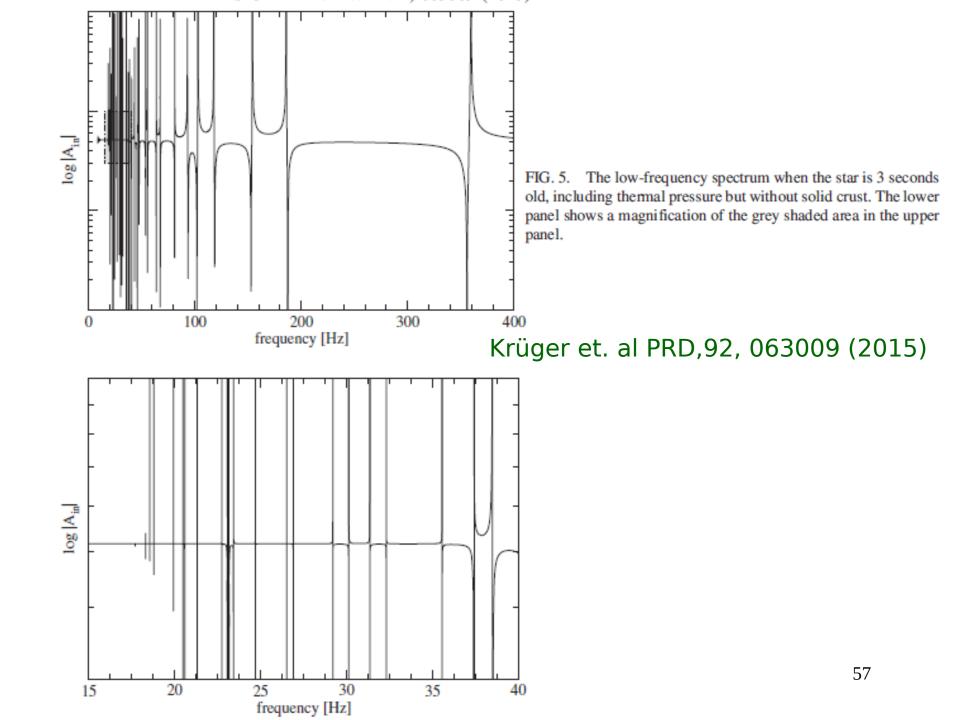


FIG. 3 (color online). The low-frequency spectrum of our neutron star at zero temperature and without a solid crust. The upper panel shows the spectrum up to 200 Hz whereas the lower panel shows a magnification of the grey shaded area. The solid line shows the spectrum of the pure perfect fluid star, while the dashed line includes composition gradients. All spikes in the perfect fluid spectrum are interface modes as there is no composition gradient present; for each of these modes, there is also a mode present in the spectrum of the stratified star (with the exception of the mode at 90.4 Hz; see text). The "new" modes in the stratified spectrum are composition g-modes.

Krüger et. al PRD,92, 063009 (2015)






FIG. 7 (color online). The stellar spectrum up to 20 kHz for three different temperature profiles. Clearly visible are the *f*-mode and first 7 *p*-modes. Where the frequency of a *p*-mode varies visibly over time, an arrow indicates this change.

Krüger et. al PRD,92, 063009 (2015)

Tidal deformability (T. Hinderer, Astrophys. J. 677, 1216 (2008))

Deformation of neutron star in the tidal field E_{ij} of gravitational wave is given by

$$\mathbf{Q}_{ij} = -\lambda_{d} \mathbf{E}_{ij}$$

Tidal Deformability λ_d is related to the second Love number k_2 $\lambda_d = \frac{2}{3}k_2\frac{R^5}{G}$ For polytropic production density relation: $1\pm\frac{1}{2}$

For polytropic pressure-density relation:

$$P = K \rho^{1 + \frac{1}{n}}$$

Where K is a constant and n is the polytropic index, numerical results (for $0.5 \le n \le 1.0$, and $0.1 \le (M/R) \le 0.24$) can be fitted by the formula:

$$k_2 \approx \frac{3}{2} \left(-0.41 + \frac{0.56}{n^{0.33}} \right) \left(\frac{M}{R} \right)^{-0.003}.$$

G-wave Sources

- High frequency (10 ~ 10⁴ Hz, LIGO Band)
 - Inspiraling compact binaries (NS and BH, $M_{\text{BH}}{\leq}10^{3}M$)
 - Spinning neutron star
 - Supernovae
 - Gamma ray bursts
 - Stochastic background
- Low frequency (10⁻⁴ \sim 1 Hz, LISA Band)
 - Galactic binaries
 - Massive BH binary merger ($10^4M_{SH} \le M_{BH} \le 10^9M_{O}$)
 - MBH capture of compact object
 - Collapse of super massive star
 - Stochastic background

G-wave Sources

- Very low frequency (10⁻⁹ ~ 10⁻⁷ Hz, pulsar timing)
 - Processes in the very early universe
 - Big bang
 - Topological defects, cosmic strings
 - First-order phase transitions
 - Inspiral of super-massive BH (M_{\rm BH}{>}10^{10}M)
- Extremely low frequency (10⁻¹⁸ ~ 10⁻¹⁵ Hz)
 - Primordial gravitational fluctuations amplified by the inflation of the universe

 \odot

Method: imprint on the polarization of CMB radiation

Gravitational wave spectrum

